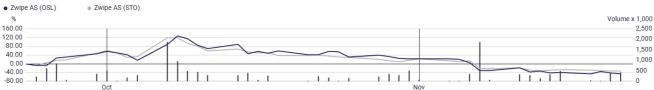
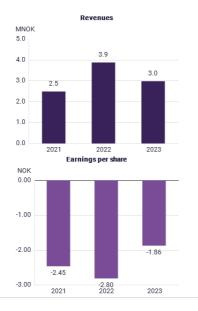
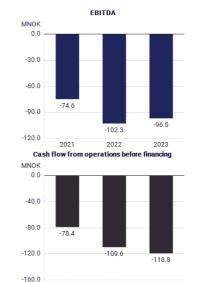
Zwipe AS is a registered business entity headquartered in Oslo, Norway, with wholly owned subsidiaries Zwipe America Inc., Zwipe Germany GmbH, Zwipe Singapore Itd and Zwipe UK Itd. Zwipe AS is currently listed on the Euronext Growth Market on the Oslo stock exchange under the ticker ZWIPE and on the Nasdaq First North Growth Market under the ticker ZWIPE.

The company was founded in 2009, with a focus on developing biometric authentication solutions that combine the security of biometrics with the convenience of contactless. A commitment to user experience is central to the company's mission of making convenience safe and secure.



| -40.00 Oct | Nov | . 11.11 | 500 |
|---|-------------|----------|-------------|
| Share Data 21/f1/2024 | Zwipe (OSL) | | Zwipe (STO) |
| Currency | NOK | | SEK |
| Volume | 429,805 | | 300,505 |
| Previous Close | 0.15 | | 0.18 |
| Number of Shares (mln) | 99.30 | | 99.30 |
| Change (%) | -6.13 | | 279 |
| Market Cap (mln) | 15.19 | | 18.27 |
| Key figures (Amounts in 1000 NOK) | 2021 | 2022 | 2023 |
| Income Statement | | | |
| Operating income | 2 541 | 3 929 | 2 961 |
| Operating expenses | 85 537 | 108 093 | 102 047 |
| Operating profit/loss | -82 997 | -104 164 | -99 086 |
| Results for the year | -83 471 | -104 780 | -100 038 |
| Earnings per share (NOK) | -2.45 | -2.80 | -1.86 |
| Balance Sheet | | | |
| Total Long-term Assets | 3 787 | 9 143 | 10 021 |
| Total Current Assets | 159 627 | 54 803 | 81 208 |
| Total Assets | 163 414 | 63 947 | 91 229 |
| Total equity | 148 547 | 45 748 | 54 657 |
| Total liabilities | 14 867 | 18 199 | 36 572 |
| Cash Flow Statement | | | |
| Net Cash use in Operating Activities | -76 693 | -108 130 | -116 697 |
| Net Cash Provided by (used in) Investing Activities | -1712 | -1 451 | -2 143 |
| Net Cash Provided by Financing Activities | 105 245 | 5 095 | 111 171 |
| Net cash flow | 27 090 | -101 879 | -8 263 |





2022

2023

2021

